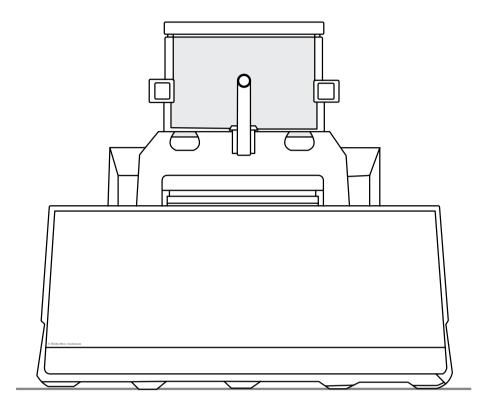
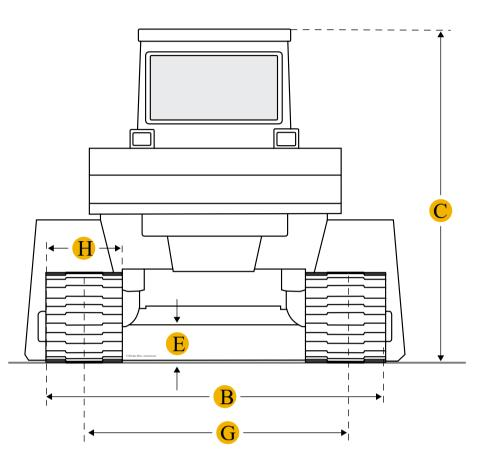
RITCHIESpecs

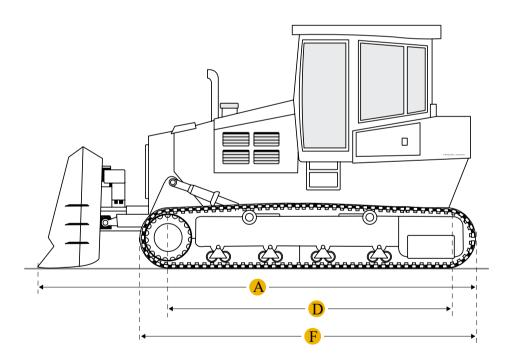
Search over 15900 equipment specs

<u>Home</u> Crawler Tractor Komatsu D60A-6

Komatsu D60A-6 Crawler Tractor







Q

Dimensions

Dimensions

- В Width Over Tracks
- Length Of Track On Ground D
- Length W/O Blade F

7.85 ft in

7.98 ft in

13.13 ft in

Undercarriage

G Track Gauge	6.17 ft in
H Standard Shoe Size	20.08 in
Number Of Track Rollers Per Side	6
Ground Pressure	7.4 psi

Specifications

Engine	
Engine Make	2347
Engine Model	NH220-CI
Gross Power	140 hp
Displacement	743 cu in
Operational	
Operating Weight	28220 lb
Fuel Capacity	74 gal
Cooling System Fluid Capacity	14.6 gal
Transmission	
Transmission Type	helical gear constant mesh type
Number Of Forward Gears	5
Number Of Reverse Gears	4
Max Speed - Forward	6.5 mph
Max Speed - Reverse	5.7 mph

max speed - Revers	e
--------------------	---

5.7 mph

Standard BladeWidth13.1 ft inHeight41.4 inCutting Depth20.9 in

Find Komatsu D60A-6 Crawler Tractor for Sale

See Komatsu Crawler Tractor for sale rbauction.com See Komatsu Crawler Tractor for sale ironplanet.com See Komatsu Crawler Tractor for sale mascus.com

Need help? Contact Us

S English

+

+

Company

Popular Searches

Looking for equipment or trucks?

Ritchie Bros. sells more new and used industrial equipment and trucks than any other company in the world.

Equipment for sale on rbauction.com

Equipment for sale on ironplanet.com

Equipment for sale on mascus.com

Sell your equipment

© 2007-2018 RitchieSpecs Equipment Specifications Ritchie Bros. Auctioneers © <u>Privacy Statement| Terms of Use</u> OEM specifications are provided for base units. Actual equipment may vary with options.

https://www.ritchiespecs.com/model/komatsu-d60a-6-crawler-tractor