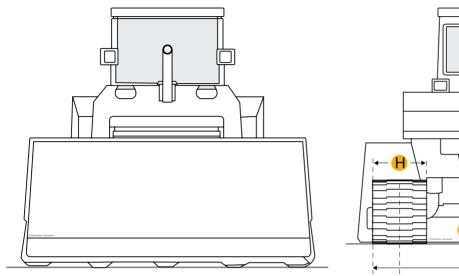
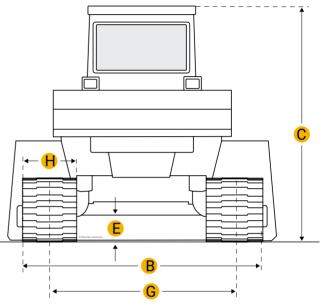
RITCHIE Specs

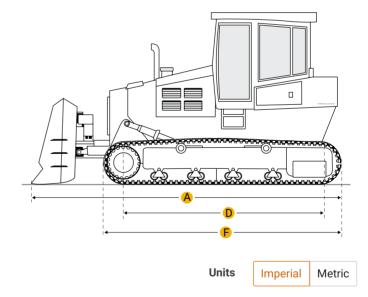
Search over 15900 equipment specs

<u>Home</u>

Komatsu D37PX-22 Crawler Tractor







Dimensions

Dimensions

A	Length W/ Blade	13.7 ft in
В	Width Over Tracks	6.27 ft in
С	Height To Top Of Cab	9.06 ft in
D	Length Of Track On Ground	7.17 ft in

Q

E Ground Clearance 1.04 ft	in		
Undercarriage			
G Track Gauge 4.96 ft	in		
H Standard Shoe Size 15.75 in	ı		
Number Of Track Rollers(Each Side) 6			
Ground Contact Area 4170 in	2		
Shoe Width (Standard) 23.63 in	n		
Suspension Rigid ty	ре		
Track Rollerframe Monoc	hoque,large Section		
Type Of Shoes(Standard) Single	Single grouser		
Rollers And Idlers Lubrica	Lubricated track rollers		
Ground Pressure 4.41 ps	i		
Grouser Height 1.86 in			
Length Of Track Ground 88.19 in	ı		
Number Of Shoes (Each Side) 41			

Specifications

Steering System		
Minimum Turning Radius	7.3 ft in	
Engine		
Hydraulic Fan At Maximum Speed	Net 53KW71HP@2200RPM	
Lubrication Method	Gear pump ,Force Lubrication	
Filter	Full Flow	
Ера	Tier -3 Emission certified	
Number Of Cylinders	4	
Piston Displacement	199 cu in	
Engine Make	2238	
Engine Model	Komatsu SAA4D95LE-5*	

Engine Type	4-Cycle,water-Cooled,Direct injection
Gross Power	80 hp
Governor	All-speed Electronic
Net Power	78 hp
Power Measured @	2200 rpm
Displacement	199 cu in
Aspiration	Turbocharged, air-to-air aftercooled
Bore	3.8 in
Stroke	4.6 in
Horse Power: Sae J1995	91.2 hp
Horse Power: Iso 9249 / Sae J1349	88.6 hp
Fan Drive Type	Hydraulic (Reversible for cleaning)
Capacities	
Fuel Tank - Diesel	51.6 gal
Hydraulic Tank	15.9 gal
Final Drive	1 gal
Engine Oil	3 gal
Coolant	4.8 gal
Operational	
Operating Weight	18055.9 lb
Fuel Capacity	51.6 gal
Cooling System Fluid Capacity	4.8 gal
Engine Oil Capacity	3 gal
Hydraulic Fluid Capacity	15.9 gal
Final Drives Fluid Capacity	1 gal
Operating Voltage	24 V
Alternator Supplied Amperage	35 amps

Transmission

Transmission Type Number Of Forward Gears 3 Number Of Reverse Gears 3 Max Speed - Forward 5.3 mph Max Speed - Reverse 5.3 mph Weights **Tractor Weight - Rops Canopy** 15410.4 lb **Tractor Weight - Rops Cab** 16314.3 lb **Operating Weight - Rops Canopy** 18166.1 lb **Operating Weight - Rops Cab** 19070 lb Hydraulic System Blade Lift(No.Of.Cylinders) 2 Blade-Tilit(No.Of.Cylinders) 1 Blade Angle(No.Of.Cylinders) 2 Blade Lift(Bore) 0.3 ft in Blade-Tilit(Bore) 0.3 ft in Blade Angle(Bore) 0.3 ft in Hydraulic Oil Capacity(Power Angle Tilt Dozer) 15.9 gal **Relief Valve Setting** 27.4MPA, **Pump Flow Capacity** 26.2 gal/min Standard Blade Width 8.4 ft in Height 33.1 in Capacity 2.2 yd3 Blade Angle (Both Directions) 25 degrees **Cutting Depth** 15.4 in

dual-path, hydrostatic

Compare similar models

Caterpillar D3B			
Net Power	65 hp		
Operating Weight	15161.2 lb		
John Deere 450B			
Net Power	65 hp		
Operating Weight	14500 lb		
Case 650L			
Net Power	74 hp		
Operating Weight	17546.6 lb		
Compare			

Find Komatsu D37PX-22 Crawler Tractor for Sale

See Komatsu Crawler Tractor for sale rbauction.com See Komatsu Crawler Tractor for sale ironplanet.com See Komatsu Crawler Tractor for sale mascus.com Need help? Contact Us

S English

÷

4

Company

Popular Searches

Looking for equipment or trucks?

Ritchie Bros. sells more new and used industrial equipment and trucks than any other company in the world.

Equipment for sale on rbauction.com

Equipment for sale on ironplanet.com

Equipment for sale on mascus.com

Sell your equipment

© 2007-2018 RitchieSpecs Equipment Specifications Ritchie Bros. Auctioneers © <u>Privacy Statement| Terms of Use</u> OEM specifications are provided for base units. Actual equipment may vary with options.