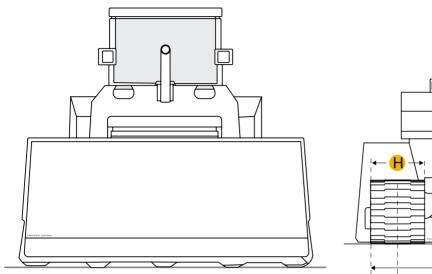
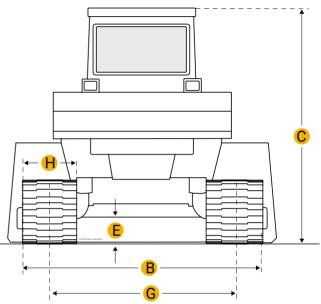
RITCHIE Specs

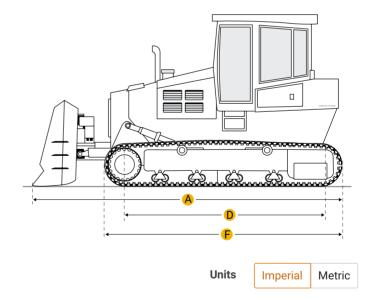
Search over 15900 equipment specs

<u>Home</u>

Komatsu D31PLL-20 Crawler Tractor







Dimensions

Undercarriage

GTrack Gauge6.24 ft inHStandard Shoe Size41.34 inGround Contact Area8365.37 in2Ground Pressure1.85 psi

Q

Number Of Track Rollers Per Side

Specifications

Engine	
Number Of Cylinders	4
Engine Make	2238
Engine Model	S4D102E
Net Power	70 hp
Power Measured @	2350 rpm
Displacement	238 cu in
Aspiration	turbocharged
Operational	
Operating Weight	16997.7 lb
Fuel Capacity	30.4 gal
Cooling System Fluid Capacity	5.9 gal
Engine Oil Capacity	3.7 gal
Powertrain Fluid Capacity	3.5 gal
Final Drives Fluid Capacity	4 gal
Transmission	
Transmission Type	Hydroshift
Number Of Forward Gears	3
Number Of Reverse Gears	3
Max Speed - Forward	4.1 mph
Max Speed - Reverse	4.5 mph
Hydraulic System	
Pump Type	gear type
Relief Valve Pressure	2494.7 psi

Compare similar models

Caterpillar D3B	
Net Power	65 hp
Operating Weight	15161.2 lb
Caterpillar D3B LGP-S	
Net Power	65 hp
Operating Weight	18642.3 lb
Case 650M	
Net Power	68 hp
Operating Weight	16243.7 lb
Compare	

Find Komatsu D31PLL-20 Crawler Tractor for Sale

See Komatsu Crawler Tractor for sale rbauction.com See Komatsu Crawler Tractor for sale ironplanet.com See Komatsu Crawler Tractor for sale mascus.com Need help? Contact Us

S English

÷

4

Company

Popular Searches

Looking for equipment or trucks?

Ritchie Bros. sells more new and used industrial equipment and trucks than any other company in the world.

Equipment for sale on rbauction.com

Equipment for sale on ironplanet.com

Equipment for sale on mascus.com

Sell your equipment

© 2007-2018 RitchieSpecs Equipment Specifications Ritchie Bros. Auctioneers © <u>Privacy Statement| Terms of Use</u> OEM specifications are provided for base units. Actual equipment may vary with options.