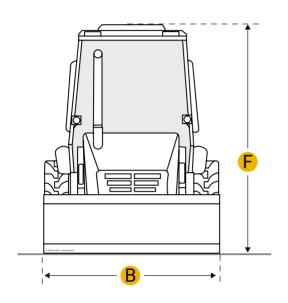
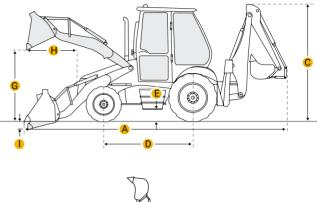
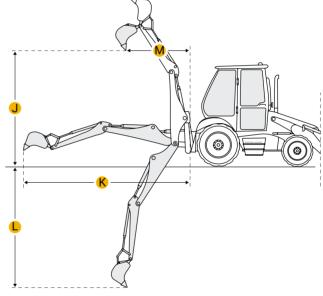


<u>Home</u>

JCB 2CXS Loader Backhoe







Units

Imperial

Metric

Dimensions

Backhoe

J	Load Height - Std	9.1 ft in
K	Reach From Swivel - Std	13.09 ft in
L	Dig Depth - Std	10 ft in
М	Reach At Load Height - Std	4.62 ft in
	Load Height - Ext	10.62 ft in

Bucket Dig Force - Ext

9259.42 lb

	Bucket Dig Force - Std	9259.42 lb	
	Dig Depth - Ext	12.15 ft in	
	Reach At Load Height - Ext	6.23 ft in	
	Load At Max Lift - Ext	2200.22 lb	
	Load At Max Lift - Std	1646.86 lb	
	Reach From Swivel - Ext	15.1 ft in	
Dir	nensions		
Α	Transport Length	16.84 ft in	
В	Transport Width	6.07 ft in	
С	Transport Height	8.93 ft in	
D	Wheelbase	6.53 ft in	
Е	Ground Clearance	1.02 ft in	
	Height To Top Of Suspended Cab	8.7 ft in	
Loader			
G	Clearance At Max Dump Height	8.17 ft in	
Н	Reach At Max Dump Height	2.33 ft in	
I	Dig Depth	3.94 in	
	Bucket Breakout Force	7921 lb	
	Bucket Width	79 in	
	Bucket Capacity	0.92 yd3	
	Lift Capacity At Full Height	4844 lb	

Specifications

Engine

Number Of Cylinders	4
Gross Power	55.3 hp
Net Power	51.5 hp
Power Measured @	2200 rpm

Torque Measured @	1200 rpm		
Net Max Torque	300 lb ft		
Aspiration	Naturally aspirated		
Displacement	268.6 cu in		
Operational			
Fuel Capacity	22 gal		
Max Weight	14010.4 lb		
Hydraulic System Fluid Capacity	22 gal		
Oil System Fluid Capacity	4 gal		
Cooling System Fluid Capacity	4.8 gal		
Transmission Fluid Capacity	4.5 gal		
Front Axle Fluid Capacity	2.4 gal		
Rear Axle Fluid Capacity	2.4 gal		
Tire Size Front - 2wd / 4wd	12.5x18x10		
Rear Tires Size 2wd/4wd	12.5x18x10		
Operating Voltage	12 V		
Alternator Supplied Amperage	50 amps		
Transmission			
Transmission Type	syncroshuttle		
Number Of Forward Gears	4		
Number Of Reverse Gears	4		
Max Speed - Forward	21.3 mph		
Max Speed Reverse	21.3 mph		
Hydraulic			
Pump Type	2CXS		
Pump Flow Capacity	20.9 gal/min		
Relief Valve Pressure	3336 psi		

Compare similar models

JCB 2CX L		
Dig Depth - Std	10 ft in	
Max Weight	14010.4 lb	
Net Power	51.5 hp	
JCB 2CX Airmaster		
Dig Depth - Std	10 ft in	
Max Weight	14010.4 lb	
Net Power	51.5 hp	
JCB 2CX		
Dig Depth - Std	10 ft in	
Max Weight	14010.4 lb	
Net Power	51.5 hp	
Compare		

Find {{brand}} {{model}} {{category}} for Sale

 $\underline{See \ \{\{brand\}\}\ \{\{category\}\}\ for\ sale\ rbauction.com}}$

 $\underline{See \ \{\{brand\}\}\ \{\{category\}\}\ for\ sale\ ironplanet.com}}$

See {{brand}} {{category}} for sale mascus.com

Company

Popular Searches

Looking for equipment or trucks?

Ritchie Bros. sells more new and used industrial equipment and trucks than any other company in the world.

Equipment for sale on rbauction.com

Equipment for sale on ironplanet.com

Equipment for sale on mascus.com

Sell your equipment

© 2007-2018 RitchieSpecs Equipment Specifications Ritchie Bros. Auctioneers © <u>Privacy Statement| Terms of Use</u> OEM specifications are provided for base units. Actual equipment may vary with options.