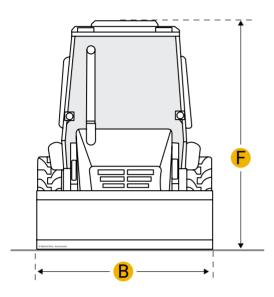
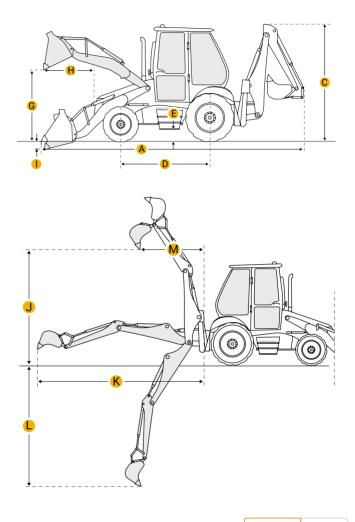
RITCHIE Specs

Search over 15900 equipment specs

<u>Home</u>

John Deere 410J Loader Backhoe





Units

Imperial Metric

Dimensions

Backhoe

| J | Load Height - Std | 12.5 ft in |
|---|-------------------------|-------------|
| K | Reach From Swivel - Std | 19.68 ft in |
| L | Dig Depth - Std | 15.83 ft in |
| | Load Height - Ext | 15.5 ft in |
| | Reach From Swivel - Ext | 23.67 ft in |
| | Dig Depth - Ext | 20 ft in |

| | Bucket Dig Force - Std | 14801 lb | | | |
|--------|--------------------------------|-------------|--|--|--|
| Dim | nensions | | | | |
| А | Transport Length | 23.92 ft in | | | |
| В | Transport Width | 7.58 ft in | | | |
| С | Transport Height | 12.93 ft in | | | |
| D | Wheelbase | 7 ft in | | | |
| E | Ground Clearance | 1.17 ft in | | | |
| | Height To Top Of Suspended Cab | 9.25 ft in | | | |
| Loader | | | | | |
| G | Clearance At Max Dump Height | 8.33 ft in | | | |
| Н | Reach At Max Dump Height | 2.96 ft in | | | |
| I | Dig Depth | 4.22 in | | | |
| | Lift Capacity At Full Height | 7340 lb | | | |
| | Bucket Capacity | 1.25 yd3 | | | |
| | Bucket Width | 85.99 in | | | |
| | Bucket Breakout Force | 10210 lb | | | |

Specifications


| Engine | |
|-------------------|--------------|
| Engine Make | 2240 |
| Engine Model | 4045T |
| Net Power | 96 hp |
| Power Measured @ | 2100 rpm |
| Torque Measured @ | 1500 rpm |
| Net Torque Rise | 26 % |
| Net Max Torque | 278 lb ft |
| Aspiration | Turbocharged |
| Displacement | 276 cu in |

Operational

| Operating Weight 2wd | 15000 lb |
|---|--|
| Fuel Capacity | 41 gal |
| Operating Weight 4wd | 18500 lb |
| Hydraulic System Fluid Capacity | 25 gal |
| Oil System Fluid Capacity | 3.5 gal |
| Cooling System Fluid Capacity | 5.6 gal |
| Transmission Fluid Capacity | 4 gal |
| Front Axle Fluid Capacity | 1.8 gal |
| Rear Axle Fluid Capacity | 4.8 gal |
| Tire Size Front - 2wd / 4wd | 11L-16 12PR/12.5/80-18 10PR |
| Rear Tires Size 2wd/4wd | 19.5L-24 10PR |
| Operating Voltage | 12 V |
| | |
| Alternator Supplied Amperage | 90 amps |
| Alternator Supplied Amperage Transmission | 90 amps |
| | 90 amps Powershift |
| Transmission | |
| Transmission Transmission Type | Powershift |
| Transmission Transmission Type Number Of Forward Gears | Powershift 4 |
| Transmission Transmission Type Number Of Forward Gears Number Of Reverse Gears | Powershift 4 3 |
| Transmission Transmission Type Number Of Forward Gears Number Of Reverse Gears Max Speed - Forward | Powershift 4 3 23.2 mph |
| Transmission Transmission Type Number Of Forward Gears Number Of Reverse Gears Max Speed - Forward Max Speed Reverse | Powershift 4 3 23.2 mph |
| TransmissionTransmission TypeNumber Of Forward GearsNumber Of Reverse GearsMax Speed - ForwardHydraulic | Powershift 4 3 23.2 mph 13.4 mph |
| TransmissionTransmission TypeNumber Of Forward GearsNumber Of Reverse GearsMax Speed - ForwardHydraulicPump Type | Powershift 4 3 23.2 mph 13.4 mph Axial-piston |

Compare similar models

New Holland B95C LR



Find {{brand}} {{model}} {{category}} for Sale

See {{brand}} {{category}} for sale rbauction.com See {{brand}} {{category}} for sale ironplanet.com See {{brand}} {{category}} for sale mascus.com

Need help? Contact Us

English

Company + Popular Searches +

Looking for equipment or trucks?

Ritchie Bros. sells more new and used industrial equipment and trucks than any other company in the world.

Equipment for sale on rbauction.com

Equipment for sale on ironplanet.com

Equipment for sale on mascus.com

Sell your equipment

© 2007-2018 RitchieSpecs Equipment Specifications Ritchie Bros. Auctioneers © <u>Privacy Statement| Terms of Use</u> OEM specifications are provided for base units. Actual equipment may vary with options.