
D6K2Track-Type Tractor





Engine		
Engine Model	Cat® C4.4 <i>F</i>	ACERT™
	with twin t	urbo
Emissions	U.S. EPA T	ier 4 Final/
	EU Stage I	V/
	Korea Tier	4
Engine Power (Maximum)		
SAE J1995	119 kW	160 hp
ISO 14396	117 kW	157 hp
ISO 14396 (DIN)		159 hp

Net Power (Rated)		
SAE J1349	95 kW	128 hp
ISO 9249	97 kW	130 hp
ISO 9249 (DIN)		132 hp
Weight		
Operating Weight		
XL	13 271 kg	29,258 lb
LGP	13 909 kg	30,664 lb

Engine		
Engine Model	Cat C4.4 A with twin t	
Emissions	Tier 4 Final/Stage IV Korea Tier 4	
Engine Power (maximum)		
SAE J1995	119 kW	160 hp
ISO 14396	117 kW	157 hp
ISO 14396 (DIN)		159 hp
Net Power (Rated)		
SAE J1349	95 kW	128 hp
ISO 9249	97 kW	130 hp
ISO 9249 (DIN)		132 hp
Bore	105 mm	4.13 in
Stroke	127 mm	4.99 in
Displacement	4.4 L	268.5 in ³

- All non road Tier 4 Interim and Final, Stage IIIB and IV, and Korea Tier 4 diesel engines are required to use only Ultra Low Sulfur Diesel (ULSD) fuels containing 15 ppm EPA/10 ppm EU (mg/kg) sulfur or less. Biodiesel blends up to B20 (20% blend by volume) are acceptable when blended with 15 ppm (mg/kg) sulfur or less ULSD. B20 should meet ASTM D7467 specification (biodiesel blend stock should meet Cat biodiesel spec, ASTM D6751 or EN 14214). Cat DEO-ULSTM or oils that meet the Cat ECF-3, API CJ-4, and ACEA E9 specification are required. Consult your OMM for further machine specific fuel recommendations.
- Diesel Exhaust Fluid (DEF) used in Cat Selective Catalytic Reduction (SCR) systems must meet the requirements outlined in the International Organization for Standardization (ISO) standard 22241.
- Engine ratings at 2,200 rpm
- Net power advertised is the power available at the engine flywheel when the engine is equipped with the air cleaner, alternator, A/C compressor at full load and cooling fan at maximum speed.
- No engine derating required up to 3000 m (9,840 ft) altitude; beyond 3000 m (9,840 ft) automatic derating occurs.

Transmission – Travel Speed		
Transmission Type	Hydrostatic	
Forward	0-10 km/h	0-6.2 mph
Reverse	0-10 km/h	0-6.2 mph

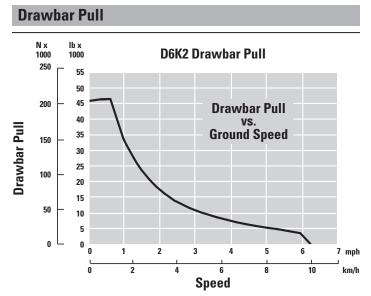
Service Refill Capacities		
Fuel Tank	260 L	69 gal
DEF Tank	19 L	5 gal
Cooling System	30 L	7.9 gal
Engine Crankcase	11 L	2.9 gal
Final Drives (each XL and LGP)	18.5 L	4.9 gal
Hydraulic Tank	64 L	16.9 gal

Weights		
Operating Weight		
XL	13 271 kg	29,258 lb
LGP	13 909 kg	30,664 lb
Shipping Weight		
XL	12 996 kg	28,651 lb
LGP	13 634 kg	30,058 lb

- Weights: includes pumps, operator controls, oil, mounting brackets and spacers.
- Operating weights: includes EROPS, A/C, lights, VPAT Dozer, transmission, drawbar, engine enclosure, 3-valve hydraulics, 100% fuel, Cat Comfort Series air suspension seat and operator.
- Shipping weights: includes EROPS, A/C, lights, VPAT Dozer, transmission, drawbar, engine enclosure, 3-valve hydraulics, 10% fuel, Cat Comfort Series air suspension seat.

Undercarriage		
Width of Shoe		
XL	560 mm	22 in
LGP	760 mm	30 in
Shoes/Side – XL/LGP	40	
Grouser Height		
MS Shoe	48 mm	1.9 in
ES Shoe	57 mm	2.2 in
Track Gauge		
XL	1770 mm	70 in
LGP	2000 mm	79 in
Track on Ground – XL/LGP	2645 mm	104 in
Ground Contact Area		
XL	3 m^2	4650 in ²
LGP	4 m ²	6200 in ²
Ground Pressure		
XL (ISO 16754)	39.8 kPa	5.77 psi
LGP (ISO 16754)	30.6 kPa	4.44 psi
Track Rollers/Side – XL/LGP	8	

Ripper



Blades		
Blade Type	VPAT, VPA	T Foldable*
Blade Capacity		
XL, VPAT	3.26 m ³	4.26 yd ³
LGP, VPAT	3.81 m ³	4.98 yd ³
Blade Width Over End Bits		
XL, VPAT	3196 mm	10.5 ft
LGP, VPAT	3682 mm	12.0 ft

^{*}VPAT foldable blades have the same capacity and width as the XL/LGP VPAT blades.

uihhei		
Type Fixed	Parallelogran	n
Pocket Spacing	896 mm	35.3 in
Shank Gauge	1792 mm	70.6 in
Shank Section	58.5 ×	2.3 ×
	138 mm	5.4 in
Number of Pockets	3	
Overall Beam Width	1951 mm	76.8 in
Beam Cross Section	165 ×	6.5 ×
	211 mm	8.3 in
Maximum Penetration Force		
XL	42.2 kN	9,480 lb
LGP	45.1 kN	10,138 lb
Maximum Pry-out Force		
XL	166.7 kN	37,480 lb
LGP	166.7 kN	37,480 lb
Maximum Penetration – XL and LGP	360 mm	14.2 in
Weight with One Shank	845 kg	1,863 lb
Each Additional Shank	34 kg	75 lb
Winch		
Winch Model	PA50	
Winch Drive	Hydrostatic	
Weight*	907 kg	2,000 lb
Winch and Bracket Length	845 mm	33.2 in
Winch Case Width	740 mm	29.1 in
Drum Diameter	205 mm	8 in
Drum Width	274 mm	11 in
Flange Diameter	457 mm	18 in
Drum Capacity (recommended rope)	93 m	306 ft
Drum Capacity (optional rope)	67 m	220 ft
Rope Recommended Diameter	19 mm	0.75 in
Optional Cable Size	22 mm	0.87 in
Cable Ferrule Size (O.D.)	54 mm	2.13 in
Cable Ferrule Size (length)	67 mm	2.63 in
Maximum Bare Drum		
Line Pull	222.4 kN	50,000 lbf
Line Speed	38 m/min	124 ft/min
Maximum Full Drum		
Line Pull	115.7 kN	26,000 lbf
	•	

^{*}Weight includes: pump, operator controls, oil, mounting brackets and spacers.

70 m/min

230 ft/min

Line Speed

Standards

ROPS/FOPS

- ROPS (Rollover Protective Structure) offered by Caterpillar for the machine meets ROPS criteria ISO 3471:2008.
- FOPS (Falling Object Protective Structure) meets ISO 3449-2005 Level II.

Brakes

· Brakes meet the standard ISO 10265:2008.

Sound and Vibration Information

- The declared dynamic operator sound pressure level is 76 dB(A) when "ISO 6396:2008" is used to measure the value for an enclosed cab. The measurements were conducted at the maximum engine cooling fan speed. The sound level may vary at different engine cooling fan speeds. The cab was properly installed and maintained. The measurements were conducted with the cab doors and the cab windows closed.
- NOTE: The dynamic operator sound pressure level uncertainty is $\pm 2 \ dB(A)$.
- Hearing protection may be needed when the machine is operated with an open operator station, in a noisy environment, or with a cab that is not properly maintained.
- The guaranteed exterior sound power level is 109 dB(A) when the value is measured according to the dynamic test procedures and the conditions that are specified in "ISO 6395:2008."
 The measurements were conducted at the maximum engine cooling fan speed. The sound level may vary at different engine cooling fan speeds.

Sound Level Information for Machines in European Union Countries and in Countries that Adopt the "EU Directives." The information below applies to only the machine configurations that have the "CE" mark on the Product Identification Plate.

• If equipped, the certification label $-109\ dB(A)$ – is used to verify the environmental sound certification of the machine to the requirements of the European Union. The value that is listed on the label indicates the guaranteed exterior sound power level (L_{WA}) at the time of manufacture for the conditions that are specified in "2000/14/EC."

Sustainability

Engine Emissions

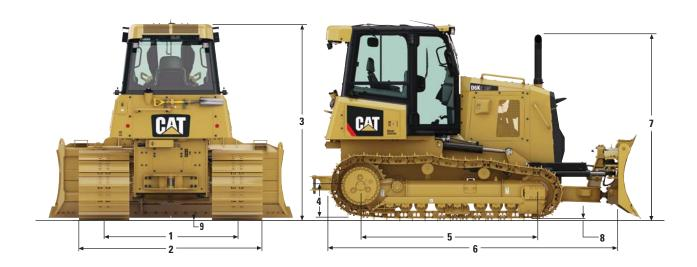
 Fully complies with Tier 4 Final/Stage IV/Korea Tier 4 emission standards

Vibration Levels

- The hand/arm vibration of this machine is below 2.5 m/s², for an experienced operator in a dozing application.
- The whole body vibration information is available in Operation and Maintenance Manual SEBU8257, "The European Union Physical Agents (Vibration) Directive 2002/44/EC," and in Pocket Guide HEGQ3339 "Driving Down Vibration," available from your local Cat dealer.
- Operator's seat meets the input "spectral class EM6" according to ISO 7096:2000. Seat has a transmissibility factor of "SEAT<0.7."

Dimensions

All dimensions are approximate.



Tractor Dimensions

XI	L	LG	P
1770 mm	70 in	2000 mm	79 in
2330 mm	92 in	2760 mm	109 in
2896 mm	114 in	3337 mm	131 in
2364 mm	93 in	2850 mm	112 in
2965 mm	117 in	2965 mm	117 in
517 mm	20 in	517 mm	20 in
2645 mm	104 in	2645 mm	104 in
4618 mm	182 in	4618 mm	182 in
815 mm	32 in	815 mm	32 in
354 mm	14 in	354 mm	14 in
382 mm	15 in	382 mm	15 in
1012 mm	40 in	1012 mm	40 in
2840 mm	112 in	2840 mm	112 in
48 mm	1.9 in	48 mm	1.9 in
57 mm	2.2 in	57 mm	2.2 in
350 mm	14 in	350 mm	14 in
	2330 mm 2896 mm 2364 mm 2965 mm 517 mm 2645 mm 4618 mm 354 mm 3012 mm 2840 mm 48 mm 57 mm	2330 mm 92 in 2896 mm 114 in 2364 mm 93 in 2965 mm 117 in 517 mm 20 in 2645 mm 104 in 4618 mm 182 in 815 mm 32 in 354 mm 14 in 382 mm 15 in 1012 mm 40 in 2840 mm 112 in 48 mm 1.9 in 57 mm 2.2 in	1770 mm 70 in 2000 mm 2330 mm 92 in 2760 mm 2896 mm 114 in 3337 mm 2364 mm 93 in 2850 mm 2965 mm 117 in 2965 mm 517 mm 20 in 517 mm 2645 mm 104 in 2645 mm 4618 mm 182 in 4618 mm 815 mm 32 in 815 mm 354 mm 14 in 354 mm 382 mm 15 in 382 mm 1012 mm 40 in 1012 mm 2840 mm 112 in 2840 mm 48 mm 1.9 in 48 mm 57 mm 2.2 in 57 mm

D6K2 Standard Equipment

Standard Equipment

Standard equipment may vary. Consult your Cat dealer for details.

POWER TRAIN

- Cat C4.4 ACERT diesel engine turbocharged
- Tier 4 Final/Stage IV/Korea Tier 4 Certified Engine with Aftertreatment
- Aftercooler, Air to Air (ATAAC)
- Glowplug starting aid
- 3000 meter altitude operation capability without derating
- Hydraulically driven, variable speed fan
- Aluminum bar plate cooling system (radiator, power train, aftercooler)
- Air cleaner with integrated precleaner, dust ejector and under hood air intake
- Dual path, electronic control, closed-loop hydrostatic transmission
- Electric fuel priming pump
- Fuel/water separator
- Automatic Traction Control
- Programmable/selectable bi-directional speed control
- Engine Idle Shutdown
- Auto Engine Speed Control

TECHNOLOGY PRODUCTS

- Cat Slope Assist
- · Cat Stable Blade
- Cat Slope Indicate
- Product Link* ready cellular or satellite

UNDERCARRIAGE

- SystemOne or Heavy Duty undercarriage
- Center tread, sprocketed idler with SystemOne, standard idler with HD
- Lifetime lubricated track rollers (8) and idlers
- Carrier rollers (2)
- Hydraulic track adjusters
- Guards, front/rear guiding
- Replaceable sprocket rim segments

HYDRAULICS

- Three valve hydraulics
- Load sensing hydraulics

ELECTRICAL

- Horn
- · Back-up alarm
- 12V converter, 10A
- Diagnostic connector
- Batteries, heavy duty, maintenance free, 900 CCA
- Integrated lights (4 front, 2 rear)
- 100 Amp alternator (24 volt)
- 24V electric starter

OPERATOR ENVIRONMENT

- ROPS/FOPS Cab
- Integrated A/C with automatic temperature control
- Seat, air suspended, cloth for cab
- Seat belt, retractable 76 mm (3 in)
- · Foot pads, dash
- Color graphic 178 mm (7 in)
- Travel speed limiter, electronic
- Engine RPM and gear display
- Hour meter, electronic
- Engine air cleaner service indicator, electronic
- Water-in-fuel indicator, electronic
- Throttle switch, rotary
- Eco mode
- Controls, seat mounted, fore/aft adjustment
- · Armrests, adjustable
- · Mirror, rearview, inside
- Single pedal combining deceleration and braking functions
- Independent forward/reverse speed settings
- Power port, 12 volt
- Coat hook
- Storage compartment
- · Cup holder
- Floor mat, rubber, heavy duty
- Intermittent wiper
- 12V radio ready (plug and play)

FLUIDS

- Antifreeze coolant (-37° C/-34.6° F)
- · Extended life coolant

OTHER STANDARD EQUIPMENT

- C-frame, variable pitch link, hydraulic cylinders and lines
- Engine enclosures
- · Hinged radiator louvered grill
- Swing-out radiator fan
- Front pull device
- · Rigid drawbar
- Vandalism protection
- Ecology drains (engine, power train and implement oil, engine coolant)
- Scheduled Oil Sampling (S·O·S) ports (engine, power train and implement oil)
- · Heavy duty crankcase guard

INSTRUCTIONS

- Warning decals, ANSI, are included for machines in the U.S.A. only.
- *Product Link licensing not available in all areas. Please consult your Cat dealer for details.